

AGENDA SUPPLEMENT

City of York Outbreak Management Advisory Board

- To: All Board Members (please see main agenda for details)
- Date: Wednesday, 9 June 2021
- **Time:** 5.30 pm
- Venue: Remote Meeting

The Agenda for the above meeting was published on **2 June 2021.** The attached additional document is now available for the following agenda item:

4. Presentation: Current Covid-19 Situation in (Pages 1 - 18) York

This agenda supplement was published on **10 June 2021**.


This page is intentionally left blank



Page 1

Date Update

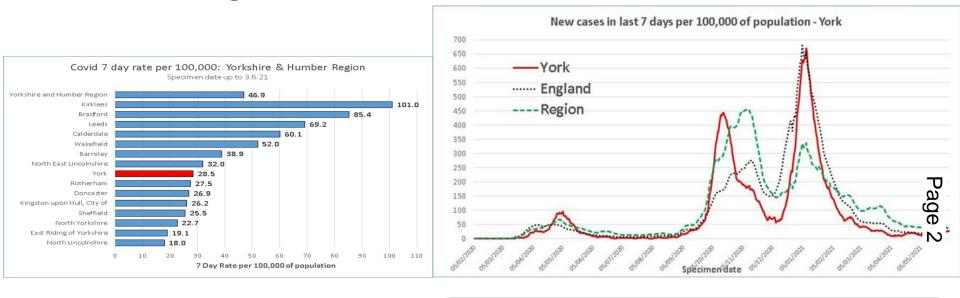






• Epidemic Curve

Position in Region



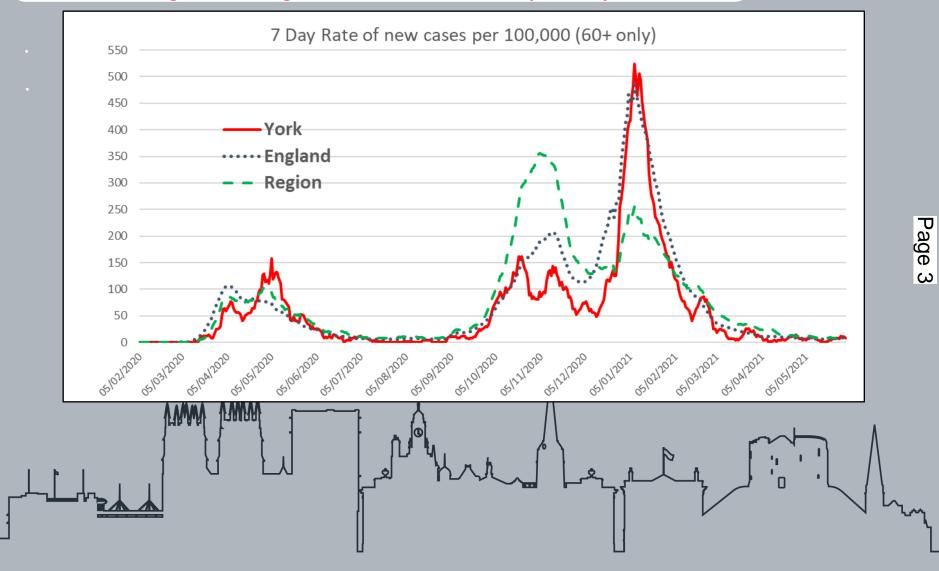
The latest official "validated" rate of new Covid cases per 100,000 of population for the period 28.5.21 to 3.6.21 in York was **28.5** (60 cases). The national and regional averages at this date were 44.2 and 46.9 respectively

Working together to improve and make a difference

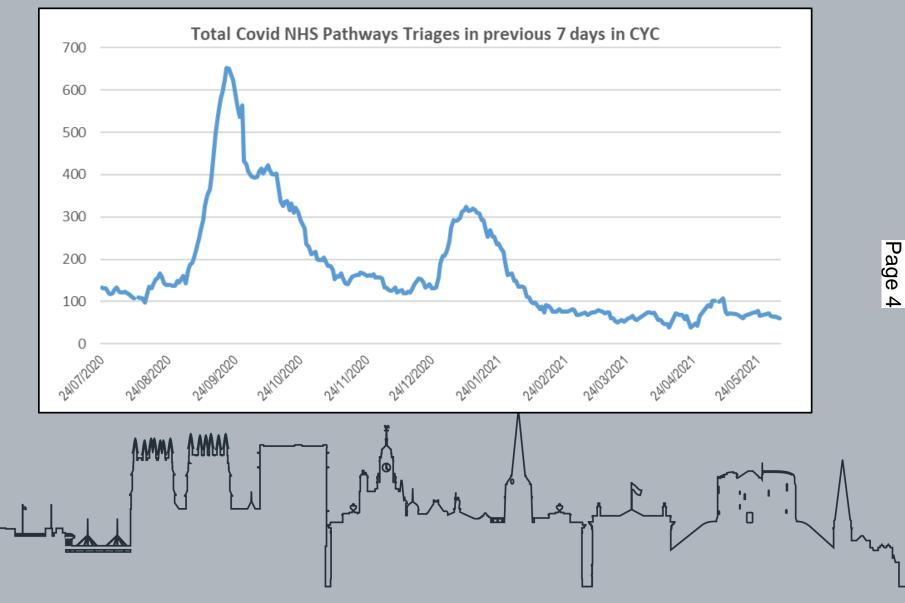
10/06/21

The rate of new Covid cases per 100,000 of population for the period 1.6.21 to 8.6.21 for people aged **60+** in York was 6.1 **(3 cases).** The national and regional averages were 8.6 and 10.1 respectively.



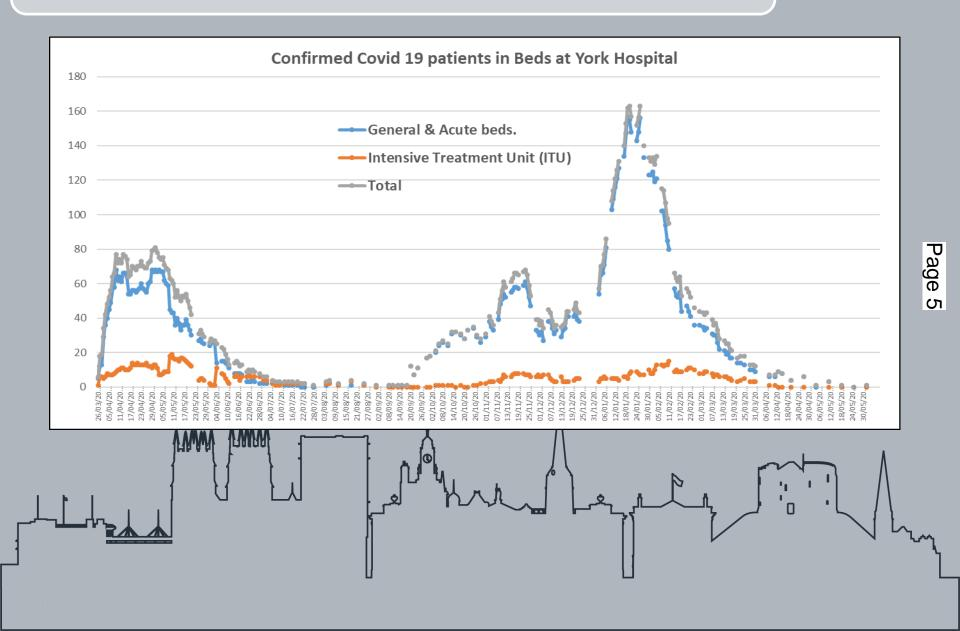






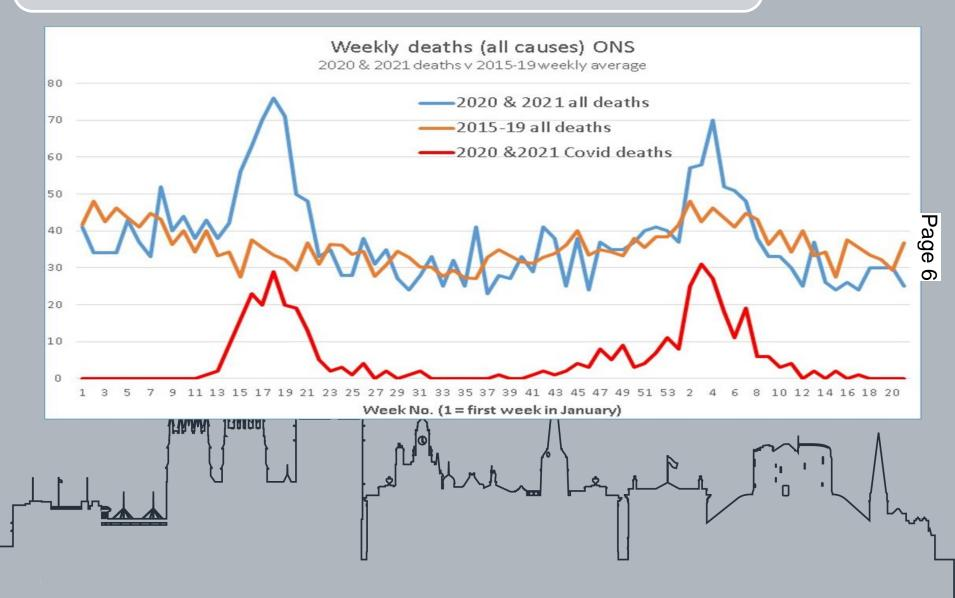
As at 1.6.21 there was I person with Covid in General and Acute beds and **0** in ITU.





In the most recent period (Week 21:22.5.21 to 28.5.21) **0** Covid-19 deaths were recorded as having occurred for CYC residents. The last death CYC was in week 17. There have been **140** 'excess deaths' in York since the start of the 2020 (using the 2015-2019 weekly average number of deaths as the comparator)



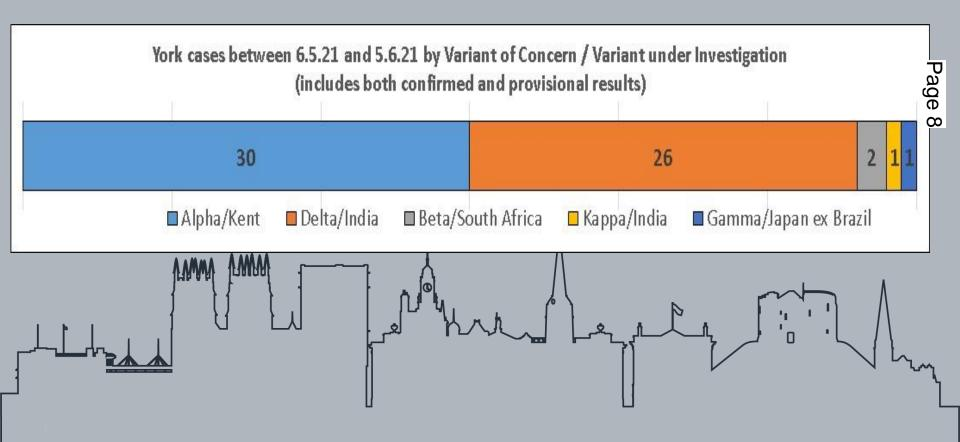


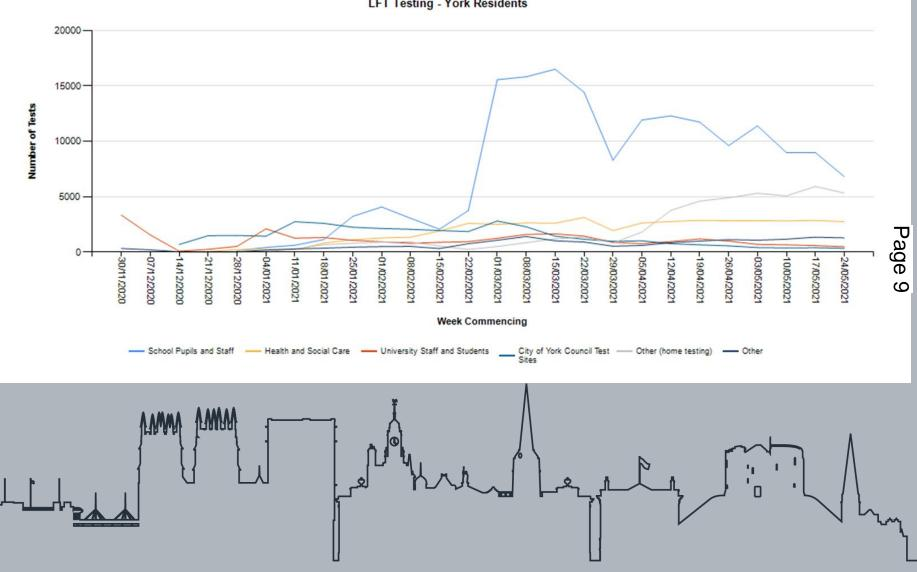


Rank	Ward	Prior week (2021-05- 20 to 2021-05-26)		Most recent week (2021-05-27 to 2021- 06-02)		Change in rate between two weeks		
_†	-	Case: 👻	Rate 👻	Case: 🔻	Rate 👻	% 🔽	Α -	olute 👻
1	Copmanthorpe	1	24.1	4	96.5	300	72.4	\rightarrow
2	Rawcliffe & Clifton Without	1	8.2	10	81.6	895	73.4	Ť
3	Heworth	8	55.1	8	55.1	0	0	\rightarrow
4	Clifton	2	19.9	5	49.8	150	29.9	\rightarrow
5	Guildhall	2	11.4	8	45.4	298	34	\rightarrow
6	Holgate	1	7.8	5	38.8	397	31	ש
7	Strensall	2	24.1	3	36.1	49	12	→a
8	Dringhouses & Woodthorpe	0	0	3	26	Inf	26	age 7 ↑ ↑
9	Heworth Without	2	50.8	1	25.4	-50	-25.4	\rightarrow
10	Bishopthorpe	0	0	1	24.1	Inf	24.1	\rightarrow
11	Wheldrake	4	95.8	1	24	-74	-71.8	\rightarrow
12	Micklegate	2	15	3	22.5	50	7.5	\rightarrow
13	Huntington & New Earswick	4	31.7	2	15.8	-50	-15.9	\rightarrow
14	Rural West York	3	38	1	12.7	-66	-25.3	\rightarrow
15	Osbaldwick & Derwent	0	0	1	12	Inf	12	\rightarrow
16	Fishergate	1	9.2	1	9.2	0	0	\rightarrow
17	Haxby & Wigginton	2	16.9	1	8.4	-50	-8.5	\rightarrow
18	Westfield	2	14.2	1	7.1	-50	-7.1	\rightarrow
19	Acomb	1	10.9	0	0	-100	-10.9	\rightarrow
20	Hull Road	2	13.2	0	0	-100	-13.2	\rightarrow
21	Fulford & Heslington	0	0	0	0	0	0	\rightarrow



In the latest month for which data is available, **60** cases in York (with a specimen date between 6th May 2021 and 5th June 2021) had been processed in a laboratory which is able to carry out the required sequencing in order to identify Variants of Concern (VOC) or Variants under Investigation (VUI). The breakdown is as follows:VOC B.1.1.7 (Alpha/Kent): **30** confirmed ;VOC B.1.617.2 (Delta /India): **26** provisional; VOC B.1.351 (Beta/South Africa): **2** confirmed ;VUI B.1.617.1 (Kappa/India): I confirmed and VOC PI (Gamma – Japan ex Brazil): I Provisional.





LFT Testing - York Residents



Local work to increase testing work

- Since 19th May door knocking in areas with higher 20-40 population and lower vaccine uptake:
 - 1,519 properties 1,221 boxes of kits distributed
- Presence at Foss Island Retail Park
 - 90 boxes of kits in I day
- Since 19th May providing testing kits at mass vaccination site
 1,054 boxes of kits distributed over 8 days

Working together to improve and make a difference

National Testing Strategy post

Under-Represented Groups

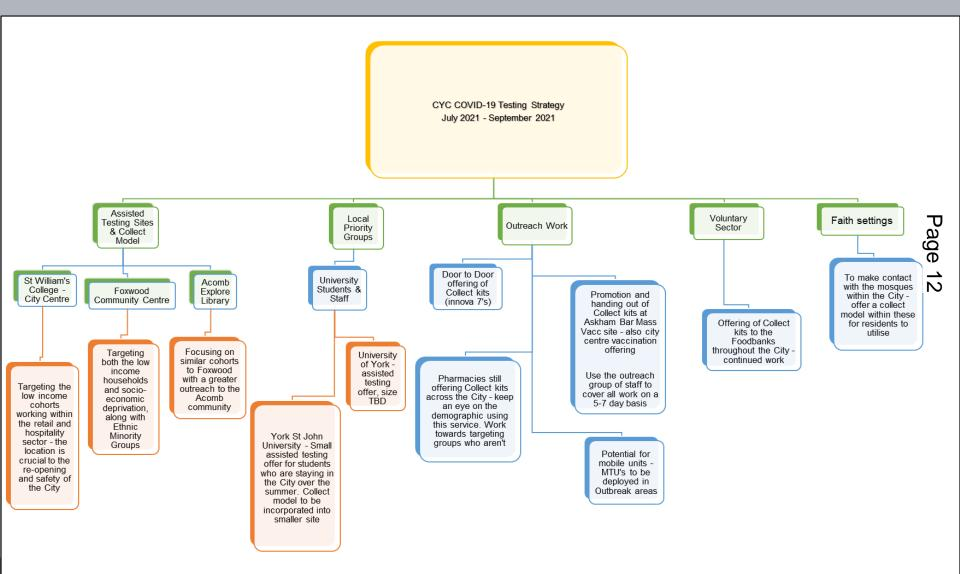
Underrepresented Groups refers to the population of people who are not proportionally represented or 'hidden' in mass testing. This includes those reluctant or see barriers (real or perceived) to engaging with public services and activities. They share many of the characteristics of PHE's health inclusion groups.

Disproportionately Impacted Groups

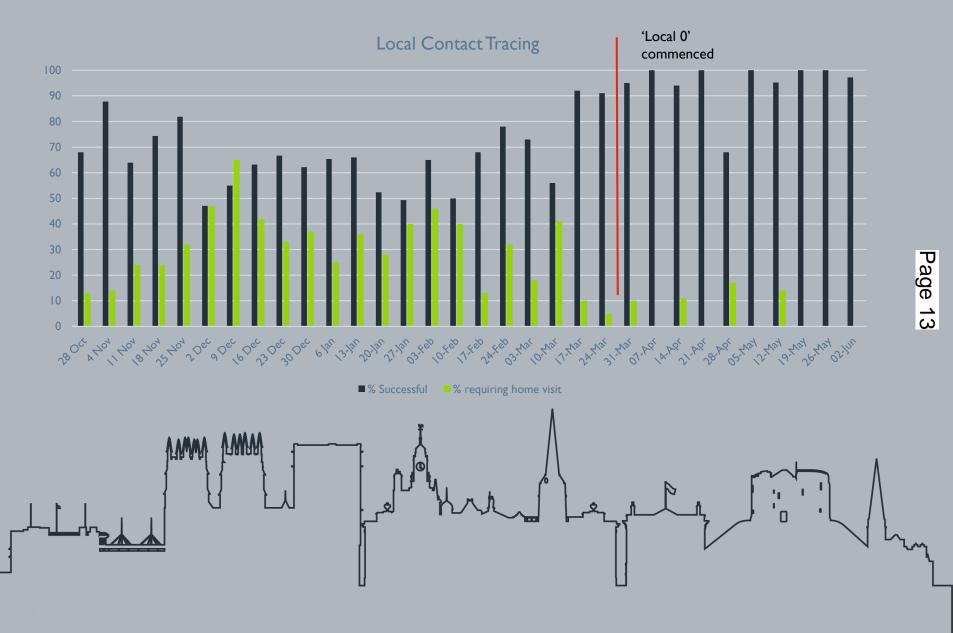
Disproportionately Impacted Groups refer to the population of people who are particularly susceptible to the contraction, transmission and impact of the COVID-19 virus. This refocus will largely encompass populations with one or more of these characteristics.

Working together to improve and make a difference



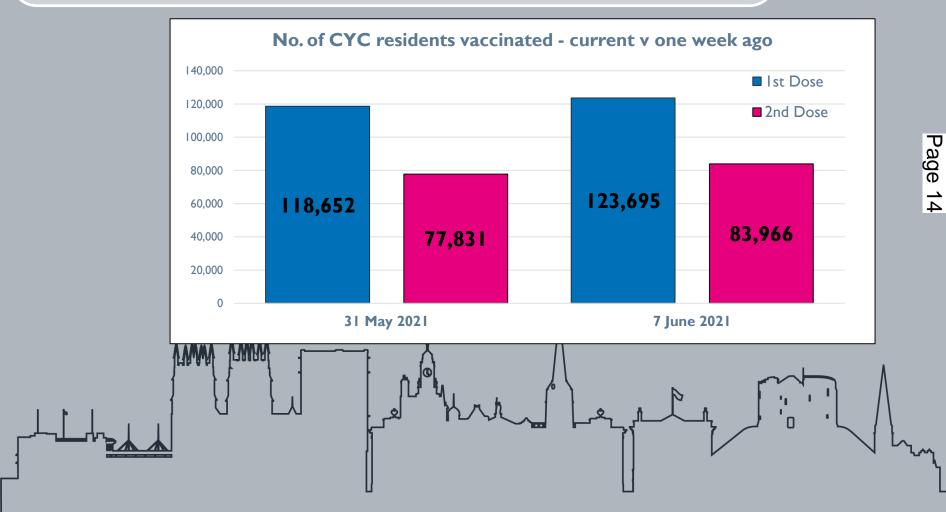






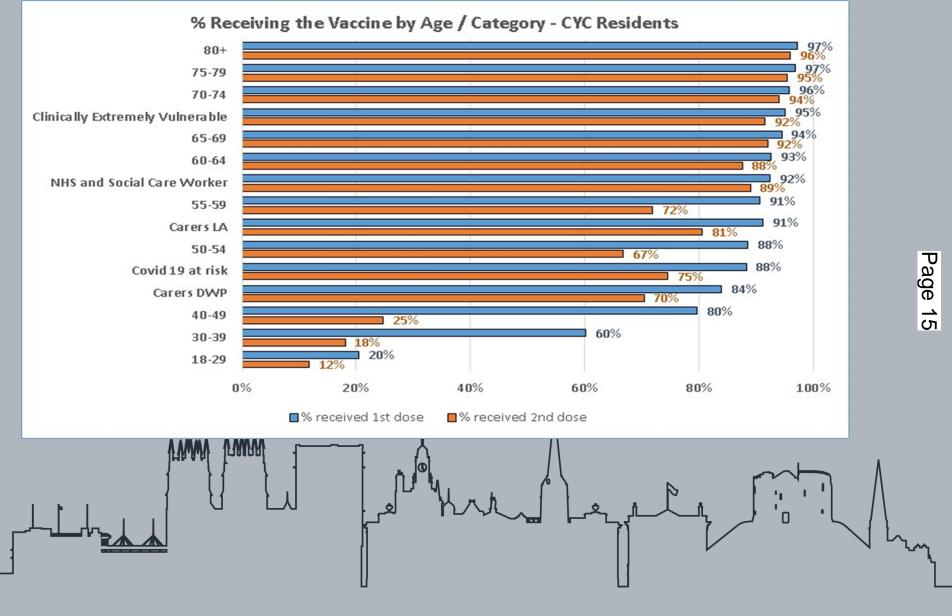
As at 7.6.21 a total of 123,695 CYC residents have had the first dose of the vaccine. This represents 58.7% of the estimated total population of York and 71.1% of the estimated adult (18+) population of York.

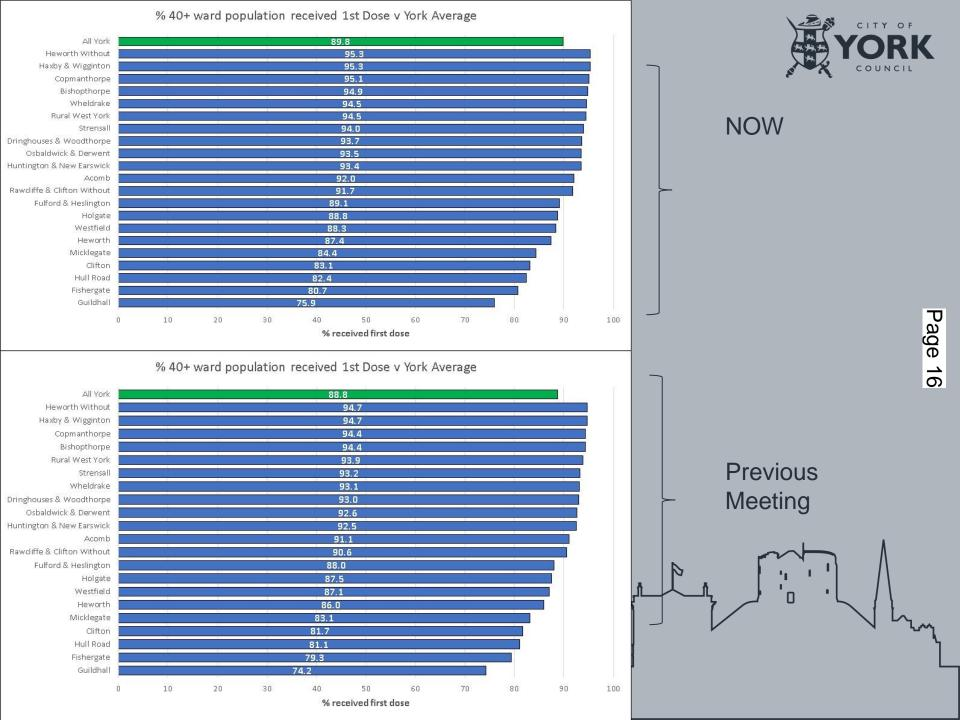
As at 7.6.21 a total of **83,966** CYC residents have had both doses of the vaccine. This represents **39.9%** of the estimated total population of York and **48.3%** of the estimated adult (18+) population of York.





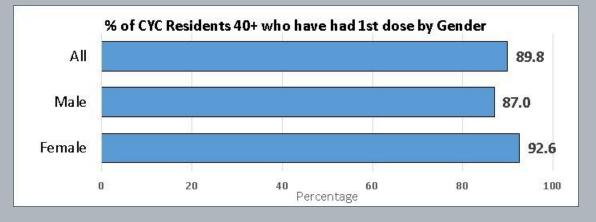


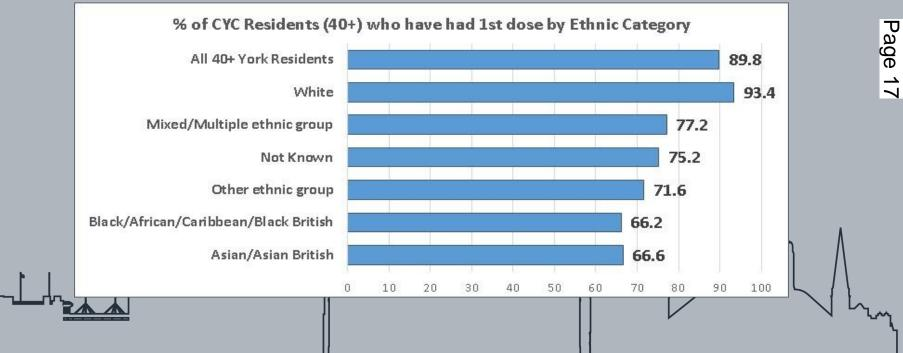




Vaccinations – By Gender and Ethnicity (1st Dose 40+)







This page is intentionally left blank